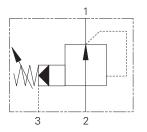
1PA100 - Pressure Reducing Valve

Spool, pilot operated 100 L/min (26 USgpm) • 10 bar (150 psi) to 350 bar (5000 psi)



Operation

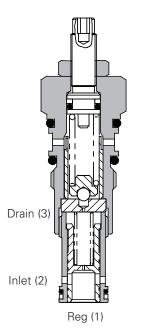
This valve is normally open, allowing oil from the inlet to pass through to the regulated port of the cartridge.

When the regulated pressure reaches the valve setting, the pilot section opens causing a pressure imbalance across the main spool which moves, throttling the inlet flow, preventing any further pressure rise in the regulated line.

Features

Internal parts hardened, match ground and honed to give long, trouble-free life. Pilot style design allows for high flows and accurate performance.

Sectional View



Performance Data

Ratings and Specifications

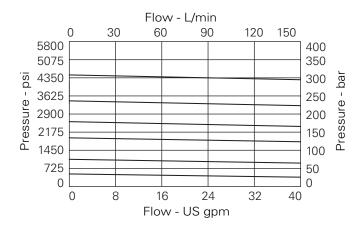
Figures based on: Oil Temp = 40° C Viscosity = 32 cSt (150 SUS)			
Rated flow	100 L/min (26 USgpm)		
Pressure range	10 to 350 bar (150 to 5000 psi)		
Max differential	210 bar (3000 psi) between 1 and 2		
Cartridge material	Working parts hardened and ground steel. External surfaces zinc plated.		
Body material	Standard aluminium (up to 210 bar*). Add suffix "377" for steel option.		
Mounting position	Unrestricted		
Cavity number	A880 (See Section M)		
Torque cartridge into cavity		60 Nm (44 lbs ft)	
Weight	1PA100 1PA150	0.17 kg (0.37 lbs) 0.60 kg (1.32 lbs)	
Seal kit number	SK177 (Nitrile) SK177V (Viton®)		
Recommended filtration level	BS5540/4 Class 18/13 (25 micron nominal)		
Operating temp	-30°C to +90°C (-22°C to 194°F)		
Pilot flow	500 milliliters/min @ standard setting		
Nominal viscosity range	5 to 500 cSt		

Viton is a registered trademark of E.I. DuPont

Description

This is a pilot operated pressure reducing valve designed to maintain a constant downstream pressure lower than the inlet pressure. Ideal for use in two pressure systems or to protect low pressure actuators such as brake cylinders.

Pressure Drop Curve





1PA100 - Pressure Reducing Valve

Spool, pilot operated

100 L/min (26 USgpm) • 10 bar (150 psi) to 350 bar (5000 psi)

Code

Model Code

1PA*** 4W 35

Basic Code

1PA100 - Cartridge Only 1PA150 - Cartridge and

Body

Adjustment Means

- Leakproof Screw Adjustment
- R Handknob Adjustment
- G Tamperproof Cap (See page E-7 for dimensions)

3 Port Sizes - Bodied Valves Only Port Size Housing Number

		Aluminium Single	Steel Single
4W	1/2" BSP. 1/4" BSP Drain Port	B4821	B4527
6W	3/4" BSP. 1/4" BSP Drain Port	B5466	B4403
8T	1/2" SAE. 1/4" SAE Drain Port	B6584	
12T	3/4" SAE. 1/4" SAE Drain Port	B7883	B11379

4 Pressure Range @ zero flow

Note: 7 20 35

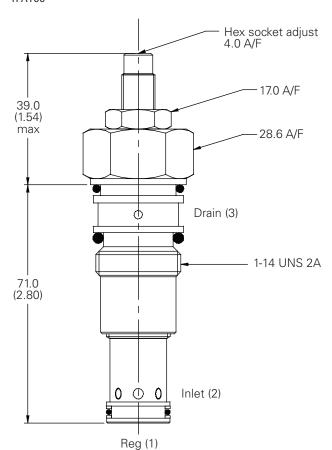
5 Seals

S SV

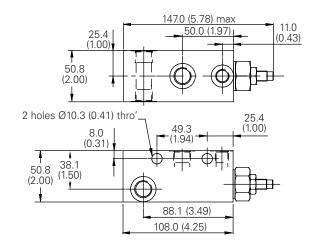
Dimensions

mm (inch)

Cartridge Only **Basic Code** 1PA100



Complete Valve 1PA150



Note. Tightening torque of "F" adjuster locknut - 20 to 25 Nm Note. For applications above 210 please consult our technical department or use the steel body option.



